# Rational Number Project

## **Initial Fraction Ideas** Lesson 17: Overview

Students name fractions greater than 1 with fraction circles. Students name fractions using both mixed numbers and improper fractions.

## **Teaching Actions**

### Warm Up

Imagine a tower made of 1- inch cubes. You can't see my tower but I will tell you that 12 cubes would be  $\frac{2}{3}$ the height of my tower. How many cubes in my tower?

#### Large Group Introduction

- 1. Ask students to use their fraction circles with the black circles as the unit to show  $\frac{2}{2}$ ,  $\frac{4}{4}$ ,  $\frac{5}{5}$  and  $\frac{12}{12}$ . In each example, ask for another name for the amount shown (1 whole or just 1).
- 2. Have students show  $\frac{6}{8}$  using the whole circle as the unit. Ask if  $\frac{6}{8}$  is greater or less than 1 whole or 1?
- 3. Present this story and ask students to model it with their circles. Again, use whole circles as the unit.

Last night Margo ate  $\frac{3}{4}$  of a large pizza. (Show that with circles). In the morning she ate some leftover pizza that equaled  $\frac{2}{4}$  of a pizza.

4. Ask students to try and show the extra  $\frac{2}{4}$ . They realize that they don not have enough pieces. Have them work with a partner and use 2 sets of fractions circles to model the story.

## Materials

- ∞ Fraction Circles for students and teacher
- ∞ Transparency 1
- ∞ Student Pages A, B, C

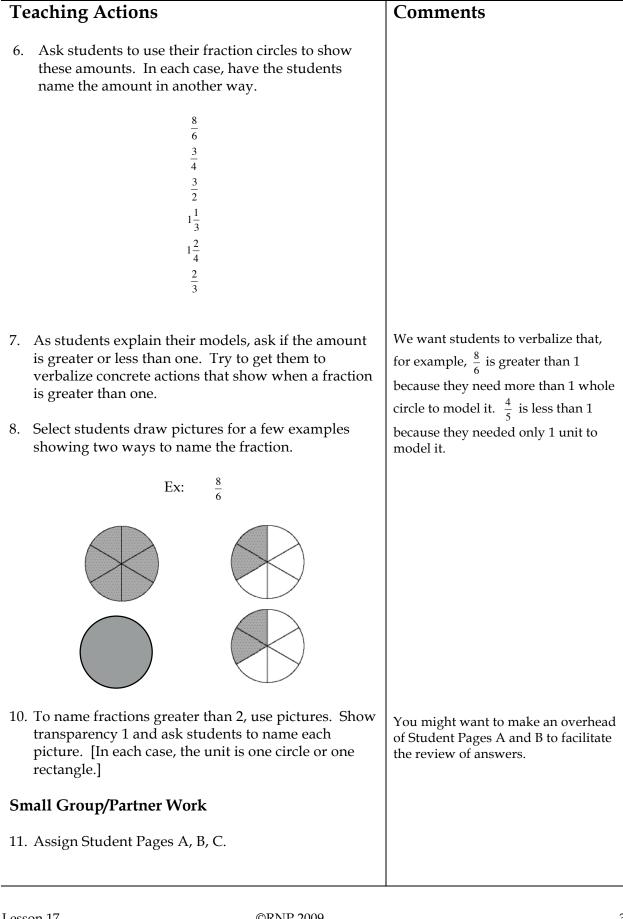
#### Comments

Modeling fractions greater than one using fraction circles, is easier than with chips, so we concentrate on developing the concept of changing improper fractions and vice versa with fraction circles.

Accept both names: 1 and  $\frac{1}{4}$  or  $\frac{5}{4}$ .

Do not rush any rules about changing improper fractions to mixed fractions. Our goal is for students to change from one notation to another using circles and then just with mental images of circles. No paper/pencil rules.

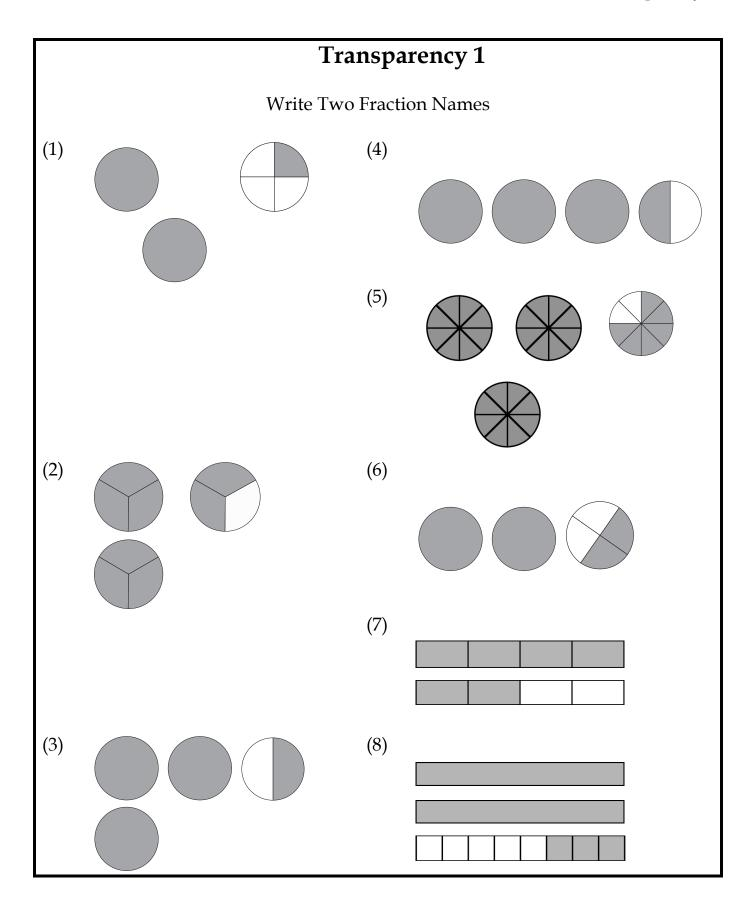
Te	eaching Actions		Comments
5.	Continue with the story: How much Margo eat altogether?	h pizza did	You may want to label 1 and $\frac{1}{4}$ a "mixed fraction;" $\frac{5}{4}$ an "improper fraction." Ask students why these names "make sense."
	Questions to lead discussion for nar pizza:	ming amount of	
	∞ Did Margo eat more than 1 who you know?		
	• Let's count how many fourths shares $1 + 5$	he ate: $\frac{1}{4}$ , $\frac{2}{4}$ , $\frac{3}{4}$ ,	
	$\frac{4}{4}$ , $\frac{5}{4}$ . ∞ From the picture I see that $\frac{5}{4}$ eq	Students may try to name the picture of two circles with 5 parts shaded as $\frac{5}{8}$ . If they do this, ask: What is the	
	∞ What's another name for $\frac{4}{4}$ ?	unit?	
	<ul> <li>∞ What's another way of describir pizza Margo ate?</li> </ul>	ng the amount of	Since the unit is one pizza, each part is named by comparing it to one pizza or one circle.
6.	Draw a picture of what you did and $\frac{5}{4} = 1\frac{1}{4}$ .	l restate how	
		This shows $\frac{5}{4}$ ; point to $\frac{4}{4}$ and $\frac{1}{4}$ more. This shows $\frac{5}{4}$ ; 1 whole and $\frac{1}{4}$ of another circle.	



Teaching Actions	Comments
Wrap Up	
12. Select students to share their pictures for problems on Student Page C at the board. Students should explain how the picture was used to solve each problem. Ask students to name the fractional answer in two ways.	
13. Ask students to imagine each fraction noted below and from their mental image name the amount in another way.	
$\frac{7}{5}$ $\frac{13}{6}$ $\frac{11}{2}$	

#### Translations

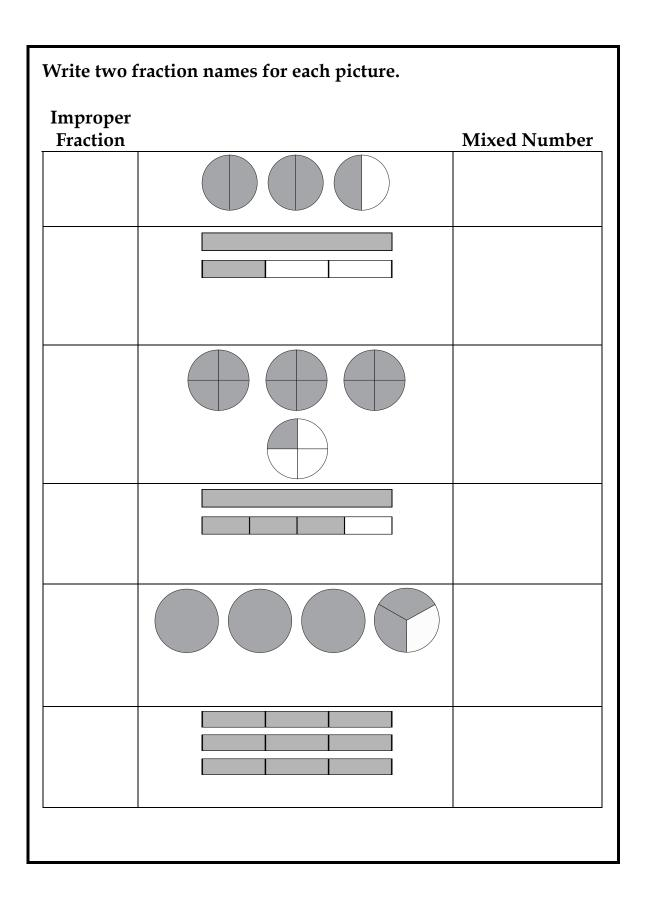
- $\infty$  Real world to manipulative to verbal
- ∞ Written symbols to manipulative to written symbols
- $\infty$  Written symbols to picture to verbal to written symbols
- $\infty$  Picture to written symbols
- $\infty$  Written symbols to pictures
- $\infty$  Written symbols to verbal



Imagine a tower made of 1- inch cubes.

You can't see my tower but I will tell you that 12 cubes would be  $\frac{2}{3}$  the height of my tower.

How many cubes in my tower?



Shade in the pict each amount	tures to show each fraction. Write	another name for
Mixed Number	Shade In	Improper Fraction
$3\frac{1}{2}$		
$2\frac{3}{4}$		
		$\frac{11}{8}$
		$\frac{10}{3}$
$2\frac{4}{6}$		
		$\frac{4}{3}$

Draw a picture for each story. Write the fraction name.

1. Brenda ate  $\frac{2}{3}$  of a candy bar for lunch. She finished it after lunch and ate  $\frac{1}{3}$  more of a second candy bar of the same type. How much candy did Brenda eat?

2. Marcia's dad was making pancakes. He added  $\frac{2}{3}$  cup milk to the pancake mix. He decided to make a bigger batch so he poured another  $\frac{2}{3}$  cup of milk in. How much milk did he use? (Use as a picture of a cup)

3. The dress designer needed some yellow ribbon for 3 dresses. He needs  $\frac{2}{3}$  yard for one dress,  $\frac{1}{3}$  for another, and  $\frac{2}{3}$  for the third. Draw a picture to show how many yards of ribbon he bought.

( \_\_\_\_\_ = 1 yard)